

# WHISKEY

4.5" BROAD, 10" WALL MOUNT WHS-W-X-BR10

PROJE	ст	-
INCOL		•

TYPE:

**SPECIFICATIONS** 

FIXTURE BODY

INSTALLATON

TYPE

CYLINDER

DIMENSIONS

COLOR FINISH

LIGHT MODULE

INPUT VOLTAGE

POWER SUPPLY

WATTAGE

CRI

DIMMING

LUMENS

BAFFLE

OPTIONS

CCT OPTIONS

REFLECTORS

DIFFUSERS

APPROVAL

ELECTRICAL

APPROVAL

WARRANTY

DATE:

Extruded aluminum body powder coat painted

Mounts over existing octagaon box. Canopy cover included

High output, high efficiency LED COB. Lumen Maintenance: 70%@50,000 hrs

ERP, Constant Current 350mA or 700mA

Minimum operating temperature: -30°

power supply located inside the top of the cylinder body.

13W - 1260 Lumens, 26W - 2030 Lumens

(01) Matte Black (02) Matte White (03) Chrome

(N) Narrow 15° (M) Medium 24° (W) Wide 38°

(CL) Clear (LN) Linear Spread (HC) Honeycomb

2700K/3000K/3500K/4000K

(FR) Frosted (SP) Solite

. JAB Compliant

H: 10" x Dia: 4.37"

Black/White/Custom

120V - 277V

13W, 26W

90+

(04) Gold

Damp

5

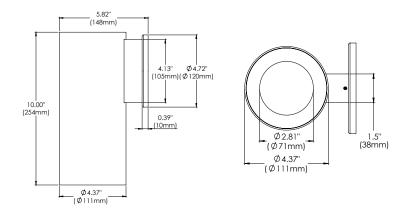
TRIAC/ELV/0-10V

NOTES:



### FEATURES

With its robust yet elegant extruded aluminum body and powder coated paint finish Whiskey LED cylinders are both visually stunning and highly functional. There are several different models designed to suit, surface, suspended and wall mount installations. These fixtures are available in two diameters (slim and broad) and three different lengths. With their wide range of installation types, fixture sizes and lumen packages Whiskey LED cylinders are ideal for commercial, residential and hospitality settings.



### **BAFFLE FINISHES**



### **SPECIFICATION GUIDE**

SPECIFICA	ATION GOIDE													
WHISKEY	WALL MOUNT	FINISH		CYLINDER SIZE		WHISKEY BAFFLE FINISH		WATTAGE		сст	BEAM ANGLE		DIFFUSER	
WHS	W	01	BLACK	BR10	BROAD 10"	01	MATTE BLACK	13	13W	27	N	15°	CL	CLEAR
		02	WHITE			02	MATTE WHITE	26	26W	30	м	24°	LN	LINEAR SPREAD
						03	CHROME			35	w	38°	нс	HONEYCOMB
						04	GOLD			40			FR	FROSTED
ORDERING G	UIDE EXAMPLE 1:												SP	SOLITE
	Mount / Black / Broad 10" 88° Beam Angle / Clear Di		me /											
CODE: WHS-W-	01-BR10-03-13-30-W-	CL												

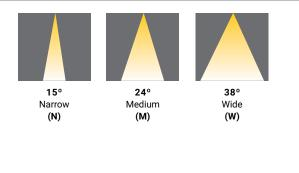
# Tel: 905.695.2055 Fax: 905.695.2056 Toll Free: 1.800.660.5391 Toll Free: 1.800.660.5390 www.fase1lighting.com | www.eurofase.com




# WHISKEY

4.5" BROAD, 10" WALL MOUNT WHS-W-X-BR10

### **REFLECTOR OPTIONS**



## **DIFFUSER OPTIONS**



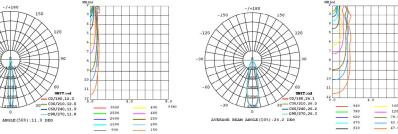
LED Driver Enclosed

### DRIVERS

- Compatible with TRIAC (forward-phase or leading-edge) ELV (reverse-phase or trailing edge) and 0-10V dimmers.
- ESSxxxW models: TRIAC and ELV dimming only at 120 Vac
- ESSxxxW models: ELV dimming only at 230 Vac
- 90° C maximum case hot spot temperature
- Class 2 power supply
- Lifetime: 50,000 hours at 70° case hot spot temperature (some models have a higher lifetime)
- IP64-rated (IP66 for ESST) case with silicone-based potting
- Protections: Output open load, over-current and short-circuit (hiccup), and over-temperature with auto recovery.
- Conducted and radiated EMI: Compliant with FCC CFR Title 47 Part 15 Class B (120 Vac) and Class A (277 Vac), and EN55015 (CISPR 15) at 220, 230, and 240 Vac.
- Complies with ENERGY STAR®, DLC (DesignLight Consortium®) and CA Title 24 technical requirements
- Worldwide safety approvals

### PHOTOMETRICS

# <figure><figure><figure><figure>



Tel: 905.695.2055 Fax: 905.695.2056 Toll Free: 1.800.660.5391 Toll Free: 1.800.660.5390 www.fase1lighting.com | www.eurofase.com

### All features, functionality and other product specifications are subject to change without notice.