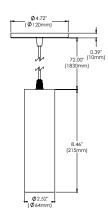


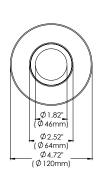
WHI	SKEY						
2.5" SLIM, 8" SUSPENSION							
WHS-SII-Y	-SI 8						

PROJECT:		
TYPE:	DATE:	
NOTES:		

FEATURES

With its robust yet elegant extruded aluminum body and powder coated paint finish Whiskey LED cylinders are both visually stunning and highly functional. There are several different models designed to suit, surface, suspended and wall mount installations. These fixtures are available in two diameters (slim and broad) and three different lengths. With their wide range of installation types, fixture sizes and lumen packages Whiskey LED cylinders are ideal for commercial, residential and hospitality settings.





BAFFLE FINISHES









MATTE BLACK

MATTE WHITE

CHROME

GOLD

SPECIFICATIONS

FIXTURE BODY	Extruded aluminum body powder coat painted							
INSTALLATON TYPE	Mounts over existing octagaon box c/w 72" max suspension wire.							
CYLINDER DIMENSIONS	H: 8.46" x Dia: 2.52"							
COLOR FINISH	Black/White/Custom							
LIGHT MODULE	High output, high efficiency LED COB. Lumen Maintenance: 70%@50,000 hrs							
INPUT VOLTAGE	120V - 277V							
WATTAGE	13W							
POWER SUPPLY	ERP, Constant Current 350mA power supply located inside the top of the cylinder body. Minimum operating temperature: -30°							
CRI	90+							
DIMMING	TRIAC/ELV/0-10V							
LUMENS	1260 Lumens							
CCT OPTIONS	2700K/3000K/3500K/4000K							
BAFFLE OPTIONS	(01) Matte Black (02) Matte White (03) Chrome (04) Gold							
REFLECTORS	(N) Narrow 15° (M) Medium 24° (W) Wide 38°							
DIFFUSERS	(CL) Clear (LN) Linear Spread (HC) Honeycomb (FR) Frosted (SP) Solite							
APPROVAL	Damp							
ELECTRICAL APPROVAL	JAB Compliant							
WARRANTY	\$							

SPECIFICATION GUIDE

WHISKEY	SUSPENSION		FINISH	CYLINDER SIZE		WHISKEY BAFFLE FINISH		WATTAGE CO		ССТ	BEAM ANGLE		DIFFUSER	
WHS	SU	01	BLACK	SL8	SLIM 8"	01	MATTE BLACK	13	13W	27	N	15°	CL	CLEAR
		02	WHITE			02	MATTE WHITE			30	М	24°	LN	LINEAR SPREAD
						03	CHROME			35	w	38°	HC	HONEYCOMB
						04	GOLD			40			FR	FROSTED
OBDEDING CI	IIDE EVAMDI E 1:												SP	SOLITE

ORDERING GUIDE EXAMPLE 1:

Whiskey / Suspension / Black / Slim 8" / Chrome / 13W / 3000K / 38° Beam Angle / Clear Diffuser

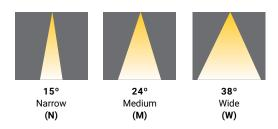
CODE: WHS-SU-01-SL8-03-13-30-W-CL




WHISKEY

2.5" SLIM, 8" SUSPENSION WHS-SU-X-SL8

REFLECTOR OPTIONS



DIFFUSER OPTIONS



DRIVERS

- Compatible with TRIAC (forward-phase or leading-edge) ELV (reverse-phase or trailing edge) and 0-10V dimmers.
- ESSxxxW models: TRIAC and ELV dimming only at 120 Vac
- ESSxxxW models: ELV dimming only at 230 Vac
- 90° C maximum case hot spot temperature
- Class 2 power supply
- Lifetime: 50,000 hours at 70° case hot spot temperature (some models have a higher lifetime)
- IP64-rated (IP66 for ESST) case with silicone-based potting
- · Protections: Output open load, over-current and short-circuit (hiccup), and over-temperature with auto recovery.
- Conducted and radiated EMI: Compliant with FCC CFR Title 47 Part 15 Class B (120 Vac) and Class A (277 Vac), and EN55015 (CISPR 15) at 220, 230, and 240 Vac.
- Complies with ENERGY STAR®, DLC (DesignLight Consortium®) and CA Title 24 technical requirements
- Worldwide safety approvals



PHOTOMETRICS

