

WHISKEY

4.5" BROAD, 10" SURFACE MOUNT WHS-S-X-BR10

PROJEC [®]	т·
PROJEC	١.

TYPE:

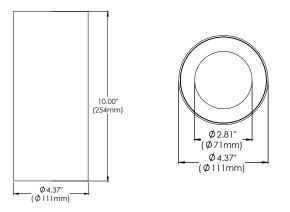
DATE:

NOTES:



FEATURES

With its robust yet elegant extruded aluminum body and powder coated paint finish Whiskey LED cylinders are both visually stunning and highly functional. There are several different models designed to suit, surface, suspended and wall mount installations. These fixtures are available in two diameters (slim and broad) and three different lengths. With their wide range of installation types, fixture sizes and lumen packages Whiskey LED cylinders are ideal for commercial, residential and hospitality settings.



BAFFLE FINISHES



SPECIFICATION GUIDE

WHISKEY	SURFACE MOUNT	FINISH		CYLINDER SIZE		WHISKEY BAFFLE FINISH		WATTAGE		ССТ	BEAM ANGLE		DIFFUSER	
WHS	S	01	BLACK	BR10	BROAD 10"	01	MATTE BLACK	13	13W	27	N	15°	CL	CLEAR
		02	WHITE			02	MATTE WHITE	26	26W	30	м	24°	LN	LINEAR SPREAD
						03	CHROME			35	w	38°	HC	HONEYCOMB
						04	GOLD			40			FR	FROSTED
ORDERING GUIDE EXAMPLE 1:												SP	SOLITE	
Whiskey / Surface Mount / Black / Broad 10" / Chrome / 13W / 3000K / 38" Beam Angle / Clear Diffuser														
CODE: WHS-S-01-BR10-03-13-30-W-CL														

SPECIFICATIONS

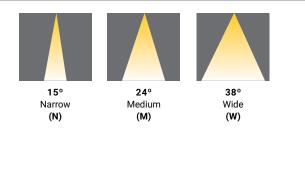
FIXTURE BODY	Extruded aluminum body powder coat painted
INSTALLATON TYPE	Mounts over existing octagaon box. Canopy cover included
CYLINDER DIMENSIONS	H: 10" x Dia: 4.37"
COLOR FINISH	Black/White/Custom
LIGHT MODULE	High output, high efficiency LED COB. Lumen Maintenance: 70%@50,000 hrs
INPUT VOLTAGE	120V - 277V
WATTAGE	13W, 26W
POWER SUPPLY	ERP, Constant Current 350mAor 700mA power supply located inside the top of the cylinder body. Minimum operating temperature: -30°
CRI	90+
DIMMING	TRIAC/ELV/0-10V
LUMENS	13W - 1260 Lumens, 26W - 2030 Lumens
CCT OPTIONS	2700K/3000K/3500K/4000K
BAFFLE OPTIONS	(01) Matte Black (02) Matte White (03) Chrome (04) Gold
REFLECTORS	(N) Narrow 15° (M) Medium 24° (W) Wide 38°
DIFFUSERS	(CL) Clear (LN) Linear Spread (HC) Honeycomb (FR) Frosted (SP) Solite
APPROVAL	Damp
ELECTRICAL APPROVAL	Leveret. Test JAB Compliant
WARRANTY	5




WHISKEY

4.5" BROAD, 10" SURFACE MOUNT WHS-S-X-BR10

REFLECTOR OPTIONS



DIFFUSER OPTIONS




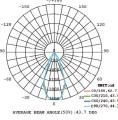
LED Driver Enclosed


DRIVERS

- Compatible with TRIAC (forward-phase or leading-edge) ELV (reverse-phase or trailing edge) and 0-10V dimmers.
- ESSxxxW models: TRIAC and ELV dimming only at 120 Vac
- ESSxxxW models: ELV dimming only at 230 Vac
- 90° C maximum case hot spot temperature
- Class 2 power supply
- Lifetime: 50,000 hours at 70° case hot spot temperature (some models have a higher lifetime)
- IP64-rated (IP66 for ESST) case with silicone-based potting
- Protections: Output open load, over-current and short-circuit (hiccup), and over-temperature with auto recovery.
- Conducted and radiated EMI: Compliant with FCC CFR Title 47 Part 15 Class B (120 Vac) and Class A (277 Vac), and EN55015 (CISPR 15) at 220, 230, and 240 Vac.
- Complies with ENERGY STAR®, DLC (DesignLight Consortium®) and CA Title 24 technical requirements
- Worldwide safety approvals

PHOTOMETRICS







Tel: 905.695.2055 Fax: 905.695.2056 Toll Free: 1.800.660.5391 Toll Free: 1.800.660.5390 www.fase1lighting.com | www.eurofase.com

ANGLE (50%):11.9